### Health and Safety Authority

Michael Mc Donagh
Senior Inspector
Construction, Work at Height, Fire
Health and Safety Authority

HEALTH AND SAFETY AUTHORITY

### Introduction

- The Construction Sector
- Statistics and Trends
- Legislation
- HSA Strategy



### The Construction Sector

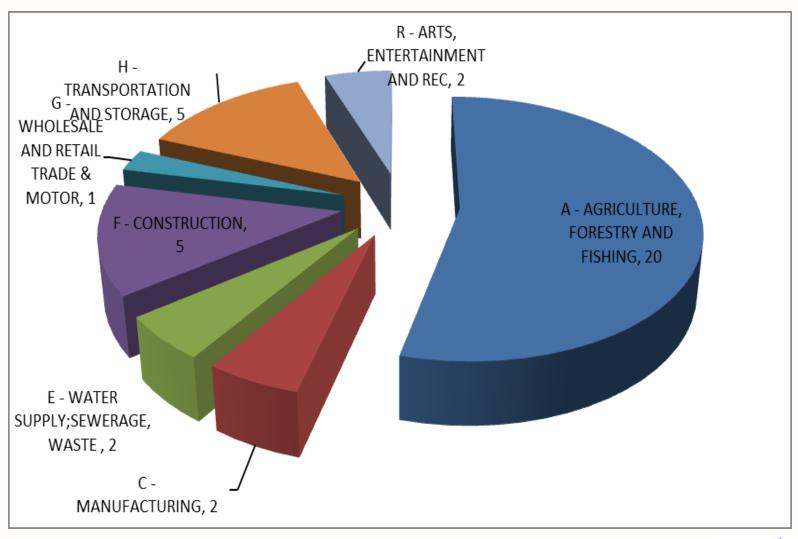
- Currently employees c. 150,000 (peak 2007 of c. 270,000 and low in 2013 of c. 95,000)
- Construction Industry Federation (CIF) forecast an average 9% annual growth in the sector to reach €20billion output by 2020.
- CIF predict employment could rise to 213,00 by 2020.
- HSA/ESRI research shows new entrants 4 times more likely to be involved in accidents
- Construction growing by c. 1,000 new employees / month
- Types of growth infrastructure / commercial and industrial growth / housing demand

### **Inspections**

- C. 4,000 Construction inspections in POW (total c. 11,000)
- Key target sector high risk sector / increasing numbers of new and returning workers
- Key area of enforcement and prosecutions
- 2 Specific campaigns June and October

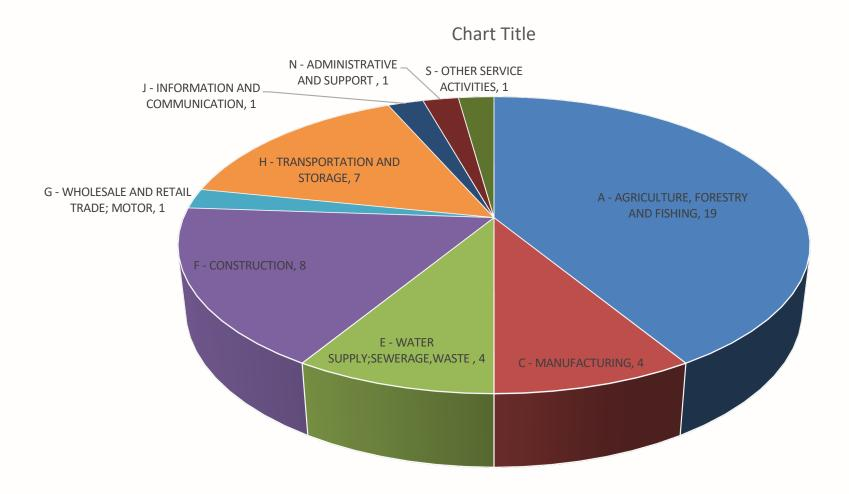


### **2018 Fatal Accidents**





### 2019 Fatal Accidents (to date)



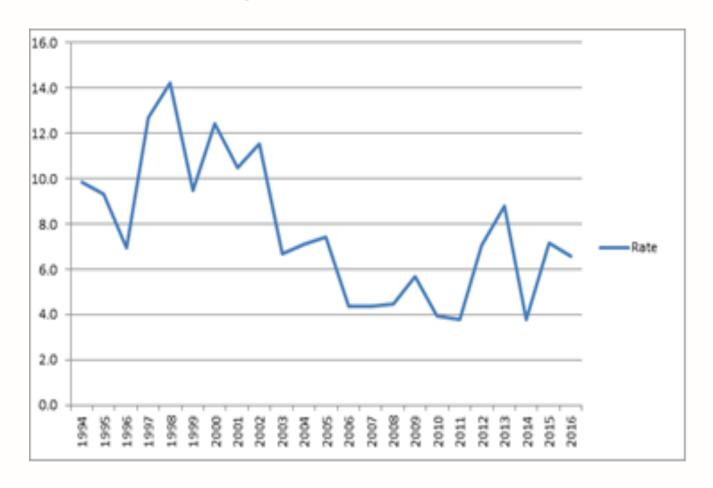


### **Fatal accident rate**

Year	2014	2015	2016	2017	2018	2019 (To date)
Total Fatalities	55	56	45	47	37	46
Total Fatality Rate*	2.5	2.5	2.1	1.9	1.6	
<b>Construction Fatalities</b>	8	11	9	6	5	8
Construction Fatality Rate*	5.5	7.2	6.6	3.1	3.4	
Construction Fatalities as % of Total	15%	20%	20%	13%	14%	17%

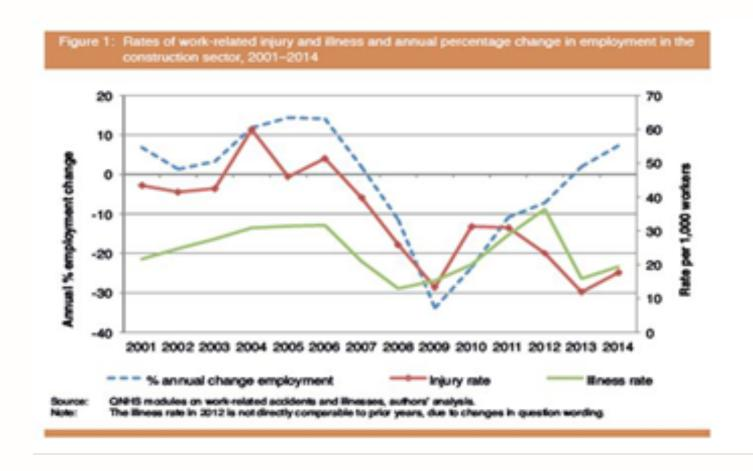


## Rate of fatal accidents to workers per 100,000 persons employed, 1994-2016.



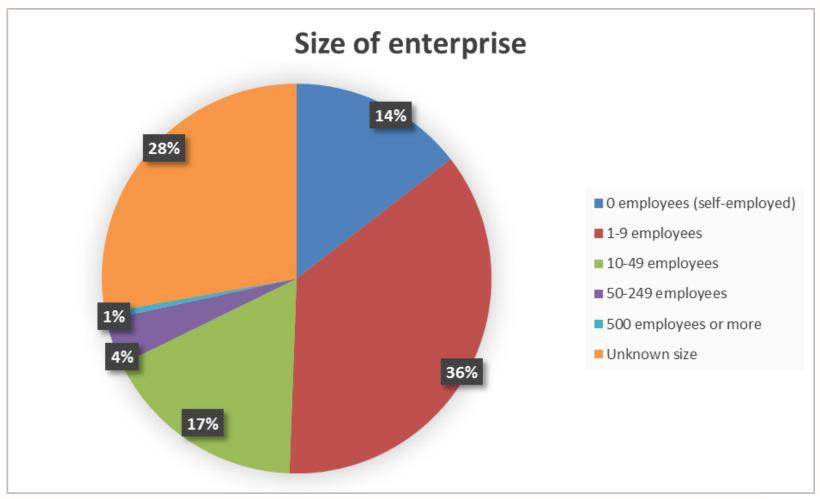


### Non-fatal injury rate and illness rate



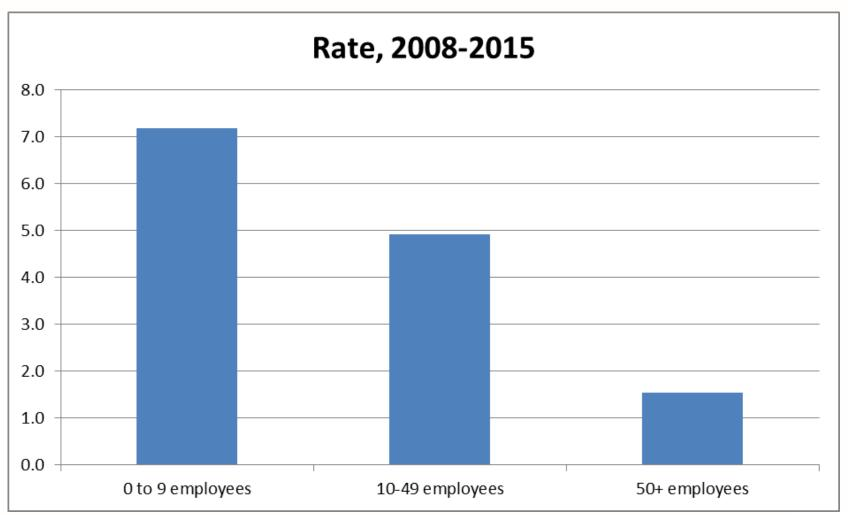


## Size of enterprise of duty-holders where workers or non-workers had a fatal accident, 1989-2016.



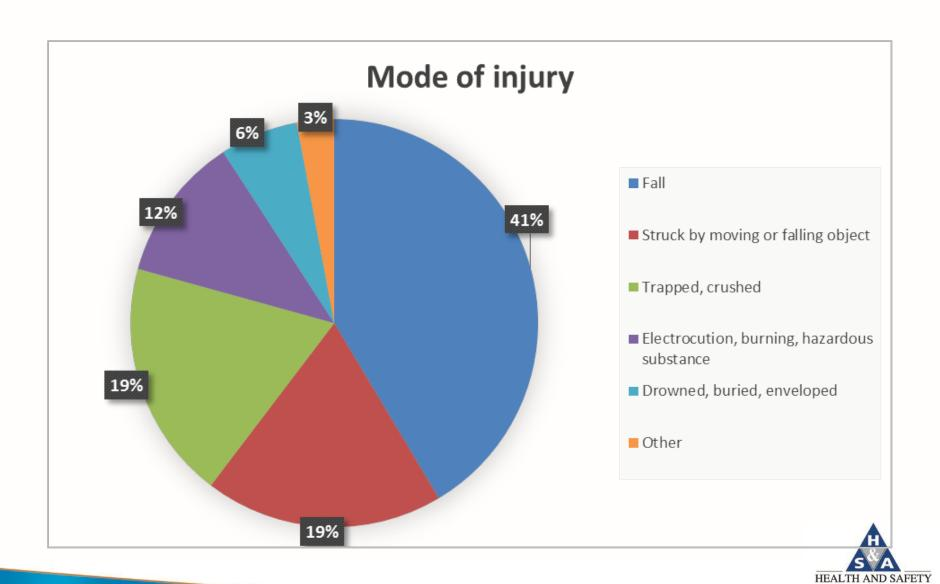


## Rate of fatal accidents per 100,000 persons employed in each size of enterprise, 2008-2015.





### Most common broad categories of mode of injury for fatal accidents, 1989-2016.



AUTHORITY

## Compliance Activities - To Date (11/11/2019)

All Sectors	Improvement Notice	Prohibition Notice	Total	Verbal Advice	Written Advice
Construction Enforcement as %	350 (104)	526 (369)	876 (473)	3171 (1478)	5478 (2335)
	30%	70%	54%	47%	43%



### Legislation

# Safety, Health and Welfare at Work (Construction)(Amendment) Regulations 2019 S.I. No. 129 of 2019

- to facilitate the recognition by SOLAS of equivalent registration cards to Safe Pass and construction skills certification schemes from states other than Member States
- change any references to FÁS to SOLAS and similarly change references to FETAC to QQI
- Review underway of Training / Certification Schemes



### **Our Strategy 2019-2021**

(starts with our Legal Mandate)



Mission,

Vision &

**Values** 

 To regulate the safety, health and welfare of people at work and those affected by work activities

delivered

 To promote improvement in the safety, health and welfare of people at work and those affected by work activities

Strategic Priorities & Goals

 To regulate and promote the safe manufacture, use, placing on the market, trade and transport of chemicals

through our

 To act as a surveillance authority in relation to relevant single European market legislation Annual Work Plans

To act as the national accreditation body for Ireland.

### **Key Strategic Topics**

Targeting of resources - 80:20

#### 3 Key Strategic areas identified:

- Agriculture Tractors & vehicles / livestock / WAH / Culture
- Healthcare Violence & aggression / patient handling / slips, trips and falls
- Construction WAH / OH / Duty holders & Workforce Structure / Plant, Machinery and Vehicles
- 20% for other mandated or reactive activity





### How we work

- Targeting of inspections and resources appropriately
- Clients / Designer focus
- eLearning
- BeSMART.ie
- Communications
- Collaboration CSPAC and others




### **Publications 2019**







### **Publications 2019**







### Thank You

michael\_mcdonagh@hsa.ie

